

A FUZZY LOGIC APPROACH FOR THE ESTIMATION OF PERFORMANCE HYDROXY DRY CELL WITH DIFFERENT PLATE COMBINATION

¹Yusuf YILMAZ, ²Sadık ATA, ³Gürol ÖNAL, ⁴Abdullah IŞIKTAŞ, ⁵Kevser DINCER

¹Selçuk Üniversitesi, Mühendislik Fakültesi, Makine Mühendisliği Bölümü, Konya
 ²KTO Karatay Üniversitesi, Mühendislik Fakültesi, Makine Mühendisliği Bölümü, Konya
 ³Selçuk Üniversitesi, Mühendislik Fakültesi, Makine Mühendisliği Bölümü, Konya
 ⁴Sinop Üniversitesi, Meslek Yüksekokulu, Makine ve Metal Teknolojileri Bölümü, Sinop
 ⁵Selçuk Üniversitesi, Mühendislik Fakültesi, Makine Mühendisliği Bölümü, Konya
 ¹yyilmaz@selcuk.edu.tr, ²sadik.ata@karatay.edu.tr, ³gonal@selcuk.edu.tr,

(Geliş/Received: 10.10.2016; Kabul/Accepted in Revised Form: 20.06.2017)

ABSTRACT: In this study, hydroxy (HHO) dry cell with different plate combination performances in terms of current, temperature and flow rate were experimentally investigated and modeled with Rule-Based Mamdani-Type Fuzzy (RBMTF) modeling technique. Input parameters plate number and time; output parameters current, temperature and flow rate were described by RBMTF if-the rules. The dimensions of the plates were 10x10 cm² and 11x11 cm². Current and temperature were measured for the different plate combination. This paper presents a fuzzy logic based study for estimating the uncertainty of the HHO drycell parameters. The 80 values between 90th and 270th seconds, which are not obtained from experimental work for 10x10 cm² and 11x11 cm² current, temperature and flow rate are predicted by fuzzy logic method. One of the results is; the current value predicted by RBMTF for the 11-2 plate combination and t=90 s is less than the current value from the results of the experimental work for the 11-2 plate combination and t=60 s, but higher than the current value from the results of the experimental work for 11-2 plate combination and t=120s. The comparison between experimental data and RBMTF is done by using three different statistical method. These are, root mean square error (RMSE), mean absolute error (MAE) and the coefficient of multiple determination (R²). For 10x10 cm² dimension plate, RMSE, MAE and R² for the current is 0.13, 0.111 and 96.44% respectively. For 11x11 cm² dimension plate, RMSE, MAE and R² for the current is 0.07926, 0.06466 and 98.44% respectively. coefficient of multiple determinations (R²). As a result, RBMTF model has shown satisfying relation with experimental results, which suggests an alternative approach to estimation of performance HHO dry cell with different plate combination.

Key Words: Fuzzy logic, HHO dry cell, Plate combination

Farklı Plaka Kombinasyonlarında HHO Hücresinin Performansının Tahmin Edilmesinde Bulanık Mantık Yaklaşımı

ÖZ: Bu çalışmada, hidroksi (HHO) hücresi farklı plaka kombinasyonlarında akım, sıcaklık ve debi yönünden deneysel olarak incelenmiş ve kural tabanlı Mamdani tipi bulanık mantık tekniği ile modellenmiştir. Bulanık mantık modelinde, giriş parametreleri plaka sayısı ve zaman; çıkış parametreleri akım, sıcaklık ve debi olarak tanımlanmıştır. Plaka boyutları 10x10 cm² ve 11x11 cm²/dır. Farklı plaka kombinasyonlarında akım, sıcaklık ve debi ölçülmüştür. Bu çalışmada, deneysel çalışmada yapılmayan değerlerin bulanık mantık ile tahmin edilmesi işlenmiştir. 10x10 cm² ile 11x11 cm² plaka boyutlarında deneysel olarak yapılmayan 90. ile 270. saniye arasında olan 80 değer, bulanık mantık ile tahmin ettirilmiştir. 11-2 plaka kombinasyonu ve t=90s için bulanık mantık modeli ile tahmin edilen

akım değeri, deneysel çalışmada 11-2 plaka kombinasyonu ve t=60s için belirlenen akım değerinden az; deneysel çalışmada 11-2 plaka kombinasyonu ve t=120s için belirlenen akım değerinden fazladır. Deneysel çalışma ve bulanık mantık ile elde edilen değerler üç farklı istatistik yöntemi kullanılarak karşılaştırılmıştır. Bu yöntemler; ortalama karesel hatanın karekökü (RMSE), ortalama mutlak hata (MAE) ve determinasyon katsayısı (R²)'dır. 10x10 cm² plaka boyutu için, RMSE, MAE ve R² değerleri sırasıyla 0.13, 0.111 ve %96.44 olarak belirlenmiştir. 11x11 cm² plaka boyutu için, RMSE, MAE ve R² değerleri sırasıyla 0.07926, 0.06466 ve %98.44 olarak belirlenmiştir. Sonuç olarak, bulanık mantık ile elde edilen değerler, deneysel çalışmada tespit edilen değerler ile uyum göstermiştir. Bu çalışmada, farklı plaka boyutlarında HHO hücresinin performansının tahmin edilmesinde, bulanık mantık modelleme tekniğinin kullanılması önerilmektedir.

Anahtar Kelimeler: Bulanık mantık (BM), Hidroksi (HHO) hücresi, Plaka Kombinasyonu

INTRODUCTION

Fossil fuels currently constitute 82% of the global total primary energy sources and oil makes 31.5 % of this. Of the global oil production, 62.2% is consumed by the transport sector. Thus, the automotive industry is the largest consumer of fossil oil. Studies have also shown that the demand for oil and gas is rising exponentially and indications are that fossil fuels will not outlast the century if current habits are not curtailed. Hence, in response to the growing fuel prices and the increasing pressures for a cleaner "greener" society, the automotive industry has made efforts to reduce emissions and increase fuel efficiency. These efforts have primarily focussed on emissions reductions using catalytic converters, reducing vehicle weight, using alternative structural materials, improving engine management and fuel supply systems, incorporating the stop - start technology and introducing alternative sources of energy such as hydrogen fuel cells, biofuels and others. Governments and municipalities have also made efforts through the development and implementation of legislation. As regulations become more restrictive and global fossil fuel prices increase, the search for more sustainable sources of transportation fuels becomes more urgent. The current research into alternative energy sources for motor vehicles is mainly concentrated around electric/battery powered cars, hydrogen fuel cells, solar and hydrogen powered cars. These technologies, as promising as they may be, will not completely replace the fossil fuelled internal combustion engine within the next few decades. One of the major hindrances will be the lack of supporting infrastructure such as fuel supply and distribution centres. There is therefore potential for a bridging or interim technology that can be incorporated into existing technology using the existing infrastructure, which can lead to greener use of available fossil resources. One such option is the introduction of hydrogen gas into the combustion process of an internal combustion engine (Madyira and Harding, 2014).

Hydrogen has a strong chance to take the place of conventional fossil fuils in traditional internal combustion engines. However, one of the main drawbacks hindering this chance is storage issues of hydrogen due to its extremely low density (about 14 times lower than water in storage conditions). There is also another issue of keeping hydrogen in storage place, due to its extremely high diffusivity. This issue requires higher insulation during carriage to prevent hydrogen diffuse through walls. Liquified hydrogen, despite having higher specific energy than petrol, is disadvantaged in terms of volumetric energetic storage about five times. Yet again its energy density is considerably higher than that of electric batteries, it is still a good candidate for fossil fuel replacement. Enhancing intake air of combustion process with hydrogen can improve flame speed, lean burn ability and flame quenching distance. However, production cost, along with the storage issues makes it a non-feasibile approach. Some of the pottential difficulties can be eliminated by usage of Brown's Gas or HHO (produced by electrolysis of water). What is more, usage of HHO surpasses reactivity of the natural hydrogen, improving engine emmissions, performance and fuel efficiency at expense of power in automotive

electrical system or from generator designed for this purpose in automobile engine (Leelakrishnan et al., 2013).

HHO combustion in engine provides powerful and quick reaction and after release of energy HHO turns into a water vapor as emission. This results in higher torque in engine and easier cooling when compared to other fuels about 10 to 20 times. Considering a conventional combustion engine, temperature after combustion is about 250 F is inferior to the one enhanced with HHO, which reaches 150 F to 200 F due to vapor formation. By attaining lower temperatures, engines can get a longer lifespan by lower temperature change during cycle and lower rate of oil degradation which is also improving oil changing period. This leads to another opportunity of cost saving in maintenance cost and longer service intervals (Chakrapani and Neelamegam, 2011).

HHO gas has an auto ignition temperature about 570°C (1065°F) and has a heating value of 241.8 kJ for a stoichiometric mixture at normal atmospheric pressure. HHO gas can ignite and convert to water vapor, releasing energy at concentration level of 4 to 94 % hydrogen per volume. Flame temperature can vary despite heating value remains same. Flame temperature of 2800°C is attained when combustion occurs under stoichiometric ratio conditions, about 700°C hotter than a hydrogen flame in air (Sakthıvel, 2014). This Energy's performance must be increased which is predicted to be more important in the future. One of the methods to determine the effects of the parameters on performance is fuzzy logic method.

In this study, two different plate combinations compared in terms of HHO dry cell performance and fuzzy logic modeling used to estimate of performance HHO dry cell at intermediate values. Unperformed experiments are predicted with RBMTF for current, temperature and flow rate values for every plate's 80 output between 90th and 270th seconds. Performance parameters are plate combination, time, current, temperature and flow rate. Study includes fuzzification of input variables, representation of fuzzy set with 9 linguistic variables, formation of rule basis and a comparison between output values obtained by experiments and by calculation based on generated rules and RBMTF technique. The comparison between experimental data and RBMTF is done by using three different statistical methods. These are, root mean square error (RMSE), mean absolute error (MAE) and the coefficient of multiple determination (R²). Main objective of the study is to present that it is possible to estimate performance of HHO dry cell with a fuzzy logic approach.

LITERATURE REVIEW

In the existing literature, there have been many investigations on application of fuzzy logic. Some of briefly mentioned below. Keshwani et al., (Keshwani et al., 2008) carried out rule-based Mamdani-type fuzzy modeling of skin permeability. They proposed that potential uses of the presented models include rapid assessment of skin permeability of compounds to identify candidates for transdermal drug delivery and estimate toxicity risks. Shakhawat et al. (Shakhawat et al., 2006) studied fuzzy rule-based modelling for human health risk from naturally occurring radioactive materials in produced water. They concluded that a dual-barrier approach for human health risk assessment from naturally occurring radioactive materials in produced water. Yıldız et al. (Yıldız and Kişoğlu, 2011) examined with the size tables and body size numbers taken from ready-wear enterprises carrying out activities in the women's outside wear field, modelling a common body numbering system was aimed through the fuzzy logic system. They proposed that this modeling will reduce the problems related to consumer products by contributing in a positive sense to the marketing problems and to the competition in the garment industry. Özek et al. (Sinecen and Sinecen, 2004) studied modelling of air conditioning system by fuzzy logic approach, because one of the main problems in control systems is the difficulty to form the mathematical model associated with the control mechanism. They realized that the fuzzy logic without using mathematical model of control system can create control mechanism only with the help of linguistic variables. Tiryaki et al. (Tiryaki and Kazan, 2007) studied about dishwasher which is frequently used in daily life is modelled and simulated by using fuzzy logic. They concluded that if an

appropriate hardware support and appropriate sensors are provided for the dishwasher, with the aim of the fuzzy logic model the washing process may be done without human intervention according to the inputs such as quantity of the dishes, type of the dishes by the machine. Işıktaş et al. (Işıktaş et al., 2016) studied about fuzzy logic modelling of performance HHO dry cell with different type membership functions. They noted that RBMTF which has a triangular membership function has a more better performance than other membership functions for determine performance of HHO dry cell. Ata and Dincer (Ata and Dincer, 2015; Ata and Dincer, 2015; Ata, 2015; Ata and Dincer, 2016) studied about rulebased Mamdani-type fuzzy (RBMTF) modeling of performance proton exchange membrane fuel cell with carbon nanotube. They noted that RBMTF can be successfully used for the specification PEM performances with coating carbon nanotube. Kim et al. (Kim and Kim, 1999) examined an electrical modelling of the fuel cell generation system. They used fuzzy logic controller to overcome inherent disadvantages such as uncontrollable large overshoot and large current ripple. They noted that fuzzy controller is very effective in output control and desired operating point operation, which in turn offers high system stability and performance. Tong et al. (Tong et al., 2013) studied about 1 kW PEM fuel cell unit and developed the models of stack voltage, cathode flow, anode flow. They proposed that the power demand of the external load can be provided by the fuel cell stack under the control of a real-time simplified variable universe fuzzy controller.

MATERIALS AND METHODS

Experimental Study

Figure 1 shows experimental system for this study. Water tank is used to store water the cells required. Thus the material of the tank needs to have the protection against corrosion. There are three outlets on the water tank. These are the gas inlet that the gas gets back to the tank, the gas outlet that the gas were taken, water outlet that water flows to the cell. Safety tank is an important element and is used to protect the main tank. This element contains water and prevent the flame to reach the main tank. Power supply is an element used to obtain HHO gas. Power supply needs to generate electricity. Stainless steel was chosen as the plate material and the thickness of the plate was 1mm. The dimensions of the plates were 10x10 cm². The plates has 10 cm length and 10 cm width. A piece that have the length of 2 cm was cut off from the corners of the plates. Thus, the power requirement reduced. End plates are selected from mica material. It is chosen to be observed during system operation. Gas inlet was drilled on top of the plates as water inlet was drilled on the bottom of the plates. The diameter of each hole is 8 mm. Seals are selected from plastic. Each gasket has the diameter of 10 cm and the thickness of 2 mm. The gaskets contact with the last plates are 4 mm thick. This is because the water inlet and the gas outlet is to ensure more comfortable and regular gas flow. Current, voltage and temperature were measured for the different plate combination. Tap water was used in the experiments and the system was set to 10 minutes. For each combinations, new cells were prepared. According to experimental work result, current values were increased with decreasing the number of plate. However, the current value did not exceed the highest value of 5.3 A. The reason of that, relation between the active surface area of the plates and the current drawn. It was observed that the highest ratio of the current value of the plate active surface area was 0.1 A/cm². The working temperature is an important parameter in this system and it varies according to the number of plates and current. The temperature was observed to be increased as the current drawn went up. The highest temperature value recorded during the experiments was 38 °C. This value occured when the highest current value was 5.3 A. The result of experimental work showed the voltage dropped as the number of plates reduced (Dincer et al., 2013).




Figure 1. Experimental system

Fuzzy Logic Modeling

Mamdani-type fuzzy logic model is used to evaluate performance of HHO dry cell by this study. Mamdani's method is providing a relatively simple structure for 'min-max' operations, hence it is one of the most commonly used applications in numerous fields requiring specialized knowledge. Mamdani's method is a fuzzy logic method and can be applied in any kind of problem that has an input and output interconnected to each other. Method proposed by Ebrahim Mamdani in 1975 during an attempt to control a steam engine and boiler combination. Method foresees a synthesis of a set of linguistic control rules obtained from experienced human operators. Fuzzy Logic Toolbox explains Mamdani type inference as expectation of output membership functions as fuzzy sets. Mamdani-type fuzzy model is created in the following five steps:

- a) Fuzzification of inputs in antecedent to a degree of membership between 0 and 1
- b) Determining the weights of rules using fuzzy logic.
- c) Application of AND and OR operations
- d) Combining consequences to get an output distribution
- e) Defuzzifying the output distribution (this step is used only if a crisp output is needed)

Advantages of the Mamdani Method as a summary; method is intuitive, well suited for usage of human input, has widespread acceptance (Bölgen, 2010).

RESULTS AND DISCUSSIONS

HHO gas has substantial advantages when compared to the gasoline due to its high diffusivity. First two of these advantages is rate of formation of homogenous mixture is greater since HHO diffuses faster in mixture. Secondly, HHO can dilute quite fast under circumstances of leakage. Several researches show that 1866 litres of HHO gas is obtained from 1 liter of water, after ignition, the HHO gas returns to original volume after combustion (Sakthivel, 2014).

The aim of this study with the aid of experimental data, HHO dry cell performances in terms of current and temperature were modeled with fuzzy logic modeling technique. In the developed RBMTF system, output parameters A and T were determined using inlet parameters plate number and t.

The following steps to design an fuzzy logic (FL) system:

- 1. Definition of the control objectives and criteria: What am I trying to control? What do I have to do to control the system? What kind of response do I need? What are the possible (probable) system failure modes?
- 2. Determination of the input and output relationships. One should choose a minimum number of variables for input to the FL engine (typically error and rate-of-change-of-error).
- 3. Break the control problem down into FL rules. The problem should be split into a series of IF X AND Y THEN Z rules that define the desired system output response for given system input conditions.
- 4. Creation of FL membership functions. The memberships defines the meaning (values) of Input/Output terms used in the rules.
- 5. System test: evaluate the results, tune the rules and membership functions, and retest until satisfactory results are obtained (Esteves, 2009).

In this study, hydroxy cell performances were modeled with a RBMTF modeling technique. Input parameters plate number and time; output parameters current, temperature and flow rate were described by RBMTF if-the rules (Fig. 2). Numerical parameters of input and output variables were fuzzificated as linguistic variables: Very Very Low (L₁), Very Low (L₂), Low (L₃), Negative Medium (L₄), Medium (L₅), Positive Medium (L₆), High (L₇), Very High (L₈) and Very Very High (L₉) linguistic classes (Tables 1 and 2). The 80 values between 90th and 270th seconds, which are not obtained from experimental work for 10x10 cm² and 11x11 cm² current, temperature and flow rate are predicted by fuzzy logic method. Fig. 3 and Fig. 4 shows respectively, the comparison of experimental data for 10x10 cm² and 11x11 cm² plate dimensions with fuzzy prediction for the variation of time with plate combination of current, temperature and flow rate values. From a comparison of the experimental results with the results of the fuzzy logic study, one can see that the results are quite compatible.

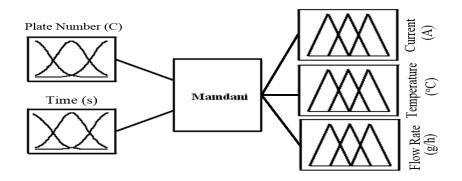


Figure 2. Designed fuzzy modeling structure the performance of hydroxy cell performances

Membership name	very very low	very low	low	negative medium	medium	positive medium	high	very high	very very high
	L1	L2	Lз	L_4	L_5	L ₆	L7	L_8	L9
Plate Number	C_1	C2	C ₃	C4	C5	C_6	C7	C_8	C9
Time (s)	t1	t2	t3	t_4	t5	t6	t7	t8	t9

Table 1. Fuzzy sets of input variables : Plate Number (C) and Time (s)

 Table 2. Fuzzy sets of output variables: (a) Current (A), (b) Temperature (°C), (c) Flow Rate (g/h)

 a

Membership name	very very low	very low	low	negative medium	medium	positive medium	high	very high	very very high
	L_1	L ₂	Lз	L_4	L_5	L_6	L_7	L_8	L9
Current (A)	A_1	A ₂	Аз	A_4	A5	A ₆	A7	As	A9

ь	
υ	

Membership name	very very low	very low	low	negative medium	medium	positive medium	high	very high	very very high
	L_1	L_2	Lз	L_4	L_5	L_6	L7	Ls	L9
Temperature (°C)	T_1	T ₂	Тз	T_4	T 5	T 6	T 7	Ts	Т9

ſ	•	

Membership name	very very low	very low	low	negative medium	medium	positive medium	high	very high	very very high
	L_1	L ₂	L3	L_4	L ₅	L_6	L7	L_8	L9
Flow Rate (g/h)	FR_1	FR ₂	FR ₃	FR4	FR5	FR ₆	FR7	FR8	FR9

The most important factor that affects the performance of the fuzzy logic system is the number of the rules and their accuracy. In this study, there are 2 inputs and 81 rules for the every output of 9x9 matrix and totally 81x3=243 rules are generated. Rules of RBMTF for FR, A, T was given in Tables 3-5, respectively.

Rule number		С		t		Α	Rule number		C		t		Α
1	If	C is C1	and	t is tı	then	A is A9	42	If	C is C ₅	and	t is to	then	A is A9
2	If	C is C ₁	and	t is t ₂	then	A is A9	43	If	C is C ₅	and	t is t7	then	A is A9
3	If	C is C ₁	and	t is t ₃	then	A is A9	44	If	C is C ₅	and	t is ts	then	A is A9
4	If	C is C ₁	and	t is ta	then	A is A9	45	If	C is C ₅	and	t is to	then	A is A9
5	If	C is C ₁	and	t is ts	then	A is A9	46	If	C is C ₆	and	t is ti	then	A is A3
6	If	C is C ₁	and	t is to	then	A is A9	47	If	C is C ₆	and	t is t2	then	A is A3
7	If	C is C ₁	and	t is t	then	A is A9	48	If	C is C ₆	and	t is ta	then	A is A4
8	If	C is C ₁	and	t is ts	then	A is A9	49	If	C is C ₆	and	t is t4	then	A is A4
9	If	C is C ₁	and	t is to	then	A is A9	50	If	C is C ₆	and	t is t ₅	then	A is A4
10	If	C is C ₂	and	t is ti	then	A is A9	51	If	C is C ₆	and	t is to	then	A is A5
10	If	C is C ₂	and	t is t ₂	then	A is A9	52	If	C is C ₆	and	t is t	then	A is A5
11	If	C is C ₂	and	t is t ₃	then	A is A9	53	If	C is C ₆	and	t is ts	then	A is As
13	If	C is C ₂	and	t is ta	then	A is A9	54	If	C is C ₆	and	t is to	then	A is A5
15	If	C is C ₂	and	t is t ₅	then	A is A9	55	If	C is C ₇	and	t is ti	then	A is A1
15	If	C is C ₂	and	t is to	then	A is A9	56	If	C is C7	and	t is t ₂	then	A is A1
16	If	C is C ₂	and	t is t	then	A is A9	57	If	C is C7	and	t is t ₃	then	A is A1
10	If	C is C ₂	and	t is ts	then	A is A9	58	If	C is C7	and	t is t ₄	then	A is A ₂
18	If	C is C ₂	and	t is to	then	A is A9	59	If	C is C7	and	t is t ₅	then	A is A ₂
10	If	C is C ₃	and	t is ti	then	A is A9	60	If	C is C7	and	t is t6	then	A is A ₂
20	If	C is C ₃	and	t is t ₂	then	A is A9	61	If	C is C7	and	t is t	then	A is A ₂
20	If	C is C ₃	and	t is t ₃	then	A is A9	62	If	C is C7	and	t is ts	then	A is A ₂
21	If	C is C ₃	and	t is ta	then	A is A9	63	If	C is C7	and	t is to	then	A is A ₂
22	If	C is C ₃	and	t is t ₅	then	A is A9	64	If	C is C ₈	and	t is ti	then	A is A1
23	If	C is C ₃	and	t is to	then	A is A9	65	If	C is C ₈	and	t is t ₂	then	A is A ₁
25	If	C is C ₃	and	t is t	then	A is A9	66	If	C is C ₈	and	t is t ₃	then	A is A ₁
26	If	C is C ₃	and	t is ts	then	A is A9	67	If	C is C ₈	and	t is t ₄	then	A is A1
27	If	C is C ₃	and	t is to	then	A is A9	68	If	C is C ₈	and	t is t ₅	then	A is A ₁
28	If	C is C ₄	and	t is ti	then	A is As	69	If	C is C ₈	and	t is to	then	A is A ₁
29	If	C is C ₄	and	t is t ₂	then	A is A9	70	If	C is C ₈	and	t is t	then	A is A ₁
30	If	C is C ₄	and	t is ta	then	A is A9	70	If	C is C ₈	and	t is ts	then	A is A ₂
31	If	C is C ₄	and	t is ta	then	A is A9	72	If	C is C ₈	and	t is to	then	A is A ₂
32	If	C is C ₄	and	t is ts	then	A is A9	73	If	C is C ₉	and	t is ti	then	A is A ₁
33	If	C is C ₄	and	t is to	then	A is A9	74	If	C is C ₉	and	t is t2	then	A is A ₁
34	If	C is C ₄	and	t is t	then	A is A9	75	If	C is C ₉	and	t is t ₃	then	A is A ₁
35	If	C is C ₄	and	t is ts	then	A is A9	76	If	C is C ₉	and	t is t4	then	A is A ₁
36	If	C is C ₄	and	t is to	then	A is A9	70	If	C is C ₉	and	t is t ₅	then	A is A
37	If	C is C ₅	and	t is ti	then	A is A4	78	If	C is C ₉	and	t is to	then	A is A1
38	If	C is C ₅	and	t is t ₂	then	A is A5	79	If	C is C ₉	and	t is t	then	A is A ₁
39	If	C is C ₅	and	t is t ₃	then	A is A7	80	If	C is C ₉	and	t is ts	then	A is A1
40	If	C is C ₅	and	t is ta	then	A is As	81	If	C is C ₉	and	t is to	then	A is A ₁
41	If	C is C ₅	and	t is t ₅	then	A is A9		1	C 10 C)	unu	1 10 19	uitti	1 1 1 0 1 11
41	щ	C 18 C5	ana	t 15 t5	uien	A 15 A9							

Table 3. Rules of RBMTF for current (A)

I able 4. Nules of NDIVITE for temperature (°C)	RBMTF for temperature (°C)
--	----------------------------

Rule							Rule	1					
number		С		t		Т	number		С		t		Т
1	If	C is C1	and	t is tı	then	T is T ₂	42	If	C is C5	and	t is t ₆	then	T is T7
2	If	C is C1	and	t is t ₂	then	T is T3	43	If	C is C ₅	and	t is to	then	T is Ts
3	If	C is C1	and	t is ta	then	T is T3	44	If	C is C ₅	and	t is ts	then	T is T ₉
4	If	C is C1	and	t is t4	then	T is T ₃	45	If	C is C ₅	and	t is to	then	T is T ₉
5	If	C is C1	and	t is t ₅	then	T is T ₃	46	If	C is C ₆	and	t is tı	then	T is T ₂
6	If	C is C1	and	t is to	then	T is T ₃	47	If	C is C ₆	and	t is t ₂	then	T is T ₃
7	If	C is C1	and	t is t7	then	T is T ₃	48	If	C is C ₆	and	t is t ₃	then	T is T3
8	If	C is C1	and	t is ts	then	T is T3	49	If	C is C ₆	and	t is t4	then	T is T4
9	If	C is C1	and	t is t9	then	T is T4	50	If	C is C ₆	and	t is t ₅	then	T is T5
10	If	C is C ₂	and	t is tı	then	T is T ₂	51	If	C is C ₆	and	t is to	then	T is T ₅
11	If	C is C ₂	and	t is t2	then	T is T3	52	If	C is C ₆	and	t is t7	then	T is T7
12	If	C is C ₂	and	t is t ₃	then	T is T3	53	If	C is C ₆	and	t is ts	then	T is T8
13	If	C is C ₂	and	t is t4	then	T is T ₄	54	If	C is C ₆	and	t is t9	then	T is T9
14	If	C is C ₂	and	t is ts	then	T is T ₄	55	If	C is C7	and	t is tı	then	T is T1
15	If	C is C ₂	and	t is to	then	T is T ₄	56	If	C is C7	and	t is t2	then	T is T ₂
16	If	C is C ₂	and	t is t7	then	T is T ₅	57	If	C is C7	and	t is t ₃	then	T is T ₂
17	If	C is C ₂	and	t is ts	then	T is T ₅	58	If	C is C7	and	t is t4	then	T is T3
18	If	C is C ₂	and	t is t9	then	T is T ₆	59	If	C is C7	and	t is t ₅	then	T is T3
19	If	C is C ₃	and	t is tı	then	T is T ₃	60	If	C is C7	and	t is to	then	T is T3
20	If	C is C ₃	and	t is t2	then	T is T4	61	If	C is C7	and	t is t7	then	T is T ₄
21	If	C is C ₃	and	t is t ₃	then	T is T ₄	62	If	C is C7	and	t is ts	then	T is T ₄
22	If	C is C ₃	and	t is t4	then	T is T ₄	63	If	C is C7	and	t is t9	then	T is T ₅
23	If	C is C ₃	and	t is t ₅	then	T is T ₅	64	If	C is C8	and	t is tı	then	T is T1
24	If	C is C ₃	and	t is to	then	T is T ₅	65	If	C is C ₈	and	t is t2	then	T is T1
25	If	C is C ₃	and	t is t7	then	T is T ₆	66	If	C is C ₈	and	t is t ₃	then	T is T1
26	If	C is C ₃	and	t is ts	then	T is T ₆	67	If	C is C ₈	and	t is t4	then	T is T1
27	If	C is C ₃	and	t is t9	then	T is T7	68	If	C is C ₈	and	t is t ₅	then	T is T1
28	If	C is C ₄	and	t is t1	then	T is T ₃	69	If	C is C ₈	and	t is to	then	T is T ₂
29	If	C is C ₄	and	t is t ₂	then	T is T ₃	70	If	C is C ₈	and	t is t7	then	T is T ₂
30	If	C is C ₄	and	t is t ₃	then	T is T ₄	71	If	C is C ₈	and	t is t	then	T is T ₂
31	If	C is C ₄	and	t is t4	then	T is T ₅	72	If	C is C ₈	and	t is t9	then	T is T ₂
32	If	C is C ₄	and	t is t ₅	then	T is T ₅	73	If	C is C ₉	and	t is tı	then	T is T1
33	If	C is C ₄	and	t is t ₆	then	T is T ₆	74	If	C is C ₉	and	t is t2	then	T is T ₂
34	If	$C ext{ is } C_4$	and	t is t7	then	T is T7	75	If	C is C ₉	and	t is t ₃	then	T is T ₂
35	If	C is C ₄	and	t is ts	then	T is T ₈	76	If	C is C ₉	and	t is t4	then	T is T ₃
36	If	C is C ₄	and	t is t9	then	T is T9	77	If	C is C ₉	and	t is t ₅	then	T is T ₃
37	If	C is C ₅	and	t is tı	then	T is T ₃	78	If	C is C ₉	and	t is to	then	T is T ₃
38	If	C is C ₅	and	t is t2	then	T is T ₃	79	If	C is C ₉	and	t is t7	then	T is T ₃
39	If	C is C ₅	and	t is t ₃	then	T is T ₄	80	If	C is C ₉	and	t is ts	then	T is T ₃
40	If	C is C ₅	and	t is t4	then	T is T ₅	81	If	C is C ₉	and	t is t9	then	T is T ₃
41	If	C is C ₅	and	t is t ₅	then	T is T ₆							

	Table 5. Rules of RBMTF for Flow Rate (g/h)												
Rule number		С		t		FR	Rule number	If	С	and	t	then	FR
1	If	C is C1	and	t is t1	then	FR is FR1	42	If	C is C ₅	and	t is t ₆	then	FR is FR5
2	If	C is C1	and	t is t2	then	FR is FR1	43	If	C is C ₅	and	t is t7	then	FR is FR5
3	If	C is C1	and	t is t ₃	then	FR is FR1	44	If	C is C ₅	and	t is ts	then	FR is FR5
4	If	C is C1	and	t is t4	then	FR is FR1	45	If	C is C ₅	and	t is t9	then	FR is FR5
5	If	C is C1	and	t is t ₅	then	FR is FR1	46	If	C is C ₆	and	t is t1	then	FR is FR6
6	If	C is C1	and	t is to	then	FR is FR1	47	If	C is C ₆	and	t is t2	then	FR is FR6
7	If	C is C1	and	t is t7	then	FR is FR1	48	If	C is C ₆	and	t is t ₃	then	FR is FR6
8	If	C is C1	and	t is ts	then	FR is FR1	49	If	C is C ₆	and	t is t ₄	then	FR is FR6
9	If	C is C1	and	t is t9	then	FR is FR1	50	If	C is C ₆	and	t is t ₅	then	FR is FR6
10	If	C is C ₂	and	t is t1	then	FR is FR2	51	If	C is C ₆	and	t is t ₆	then	FR is FR6
11	If	C is C ₂	and	t is t2	then	FR is FR2	52	If	C is C ₆	and	t is t7	then	FR is FR6
12	If	C is C ₂	and	t is t ₃	then	FR is FR2	53	If	C is C ₆	and	t is ts	then	FR is FR6
13	If	C is C ₂	and	t is t4	then	FR is FR2	54	If	C is C ₆	and	t is t9	then	FR is FR6
14	If	C is C ₂	and	t is t ₅	then	FR is FR2	55	If	C is C7	and	t is t1	then	FR is FR7
15	If	C is C ₂	and	t is to	then	FR is FR2	56	If	C is C7	and	t is t2	then	FR is FR7
16	If	C is C ₂	and	t is t7	then	FR is FR2	57	If	C is C7	and	t is t ₃	then	FR is FR7
17	If	C is C ₂	and	t is ts	then	FR is FR2	58	If	C is C7	and	t is t4	then	FR is FR7
18	If	C is C ₂	and	t is t9	then	FR is FR2	59	If	C is C7	and	t is t ₅	then	FR is FR7
19	If	C is C ₃	and	t is t1	then	FR is FR3	60	If	C is C7	and	t is t ₆	then	FR is FR7
20	If	C is C ₃	and	t is t ₂	then	FR is FR3	61	If	C is C7	and	t is t7	then	FR is FR7
21	If	C is C ₃	and	t is t ₃	then	FR is FR3	62	If	C is C7	and	t is ts	then	FR is FR7
22	If	C is C ₃	and	t is t4	then	FR is FR3	63	If	C is C7	and	t is t9	then	FR is FR7
23	If	C is C ₃	and	t is t ₅	then	FR is FR3	64	If	C is C8	and	t is t1	then	FR is FR7
24	If	C is C ₃	and	t is to	then	FR is FR3	65	If	C is C ₈	and	t is t2	then	FR is FR7
25	If	C is C ₃	and	t is t7	then	FR is FR3	66	If	C is C ₈	and	t is t ₃	then	FR is FR7
26	If	C is C ₃	and	t is ts	then	FR is FR3	67	If	C is C ₈	and	t is t4	then	FR is FR7
27	If	C is C ₃	and	t is t9	then	FR is FR3	68	If	C is C ₈	and	t is t ₅	then	FR is FR7
28	If	C is C4	and	t is tı	then	FR is FR5	69	If	C is C8	and	t is t ₆	then	FR is FR7
	· .							1 .					

70

71

72

73

74

75

76

77

78

79

80

81

FR is FR4

FR is FR6

FR is FR5

FR is FR5

FR is FR5

FR is FR5

29

30

31

32

33

34

35

36

37

38

39

40

41

If

C is C_4

C is C₄

C is C_4

C is C₅

C is C₅

C is C5

C is C5

C is C₅

and

t is t2

t is t3

t is t4

t is t₅

t is t₆

t is t7

t is ts

t is t9

t is t1

t is t₂

t is t₃

t is t4

t is t₅

then

If

C is C8

C is C8

C is C8

C is C₉

and

t is t7

t is ts

t is t9

t is tı

t is t₂

t is t₃

t is t4

t is t₅

t is t₆

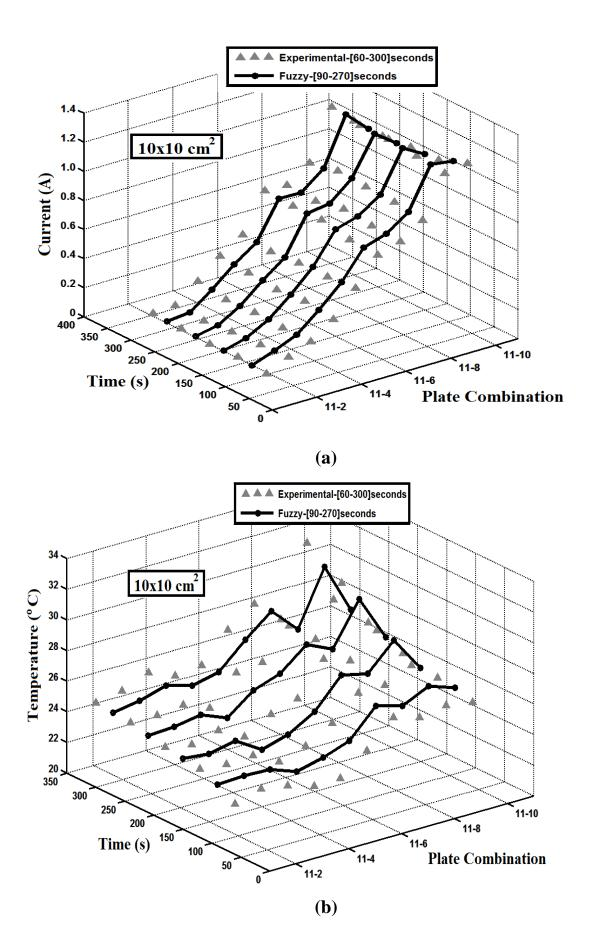
t is t7

t is ts

t is t9

then

FR is FR7



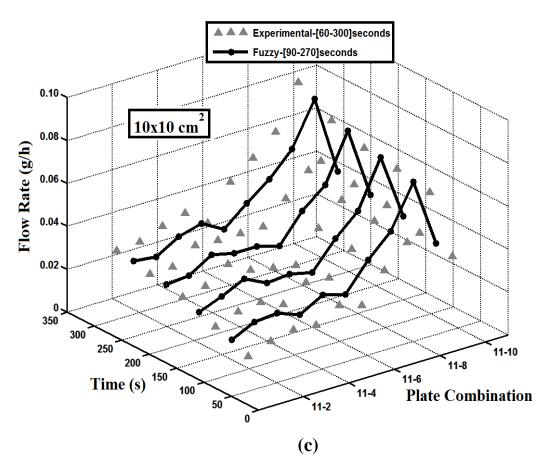
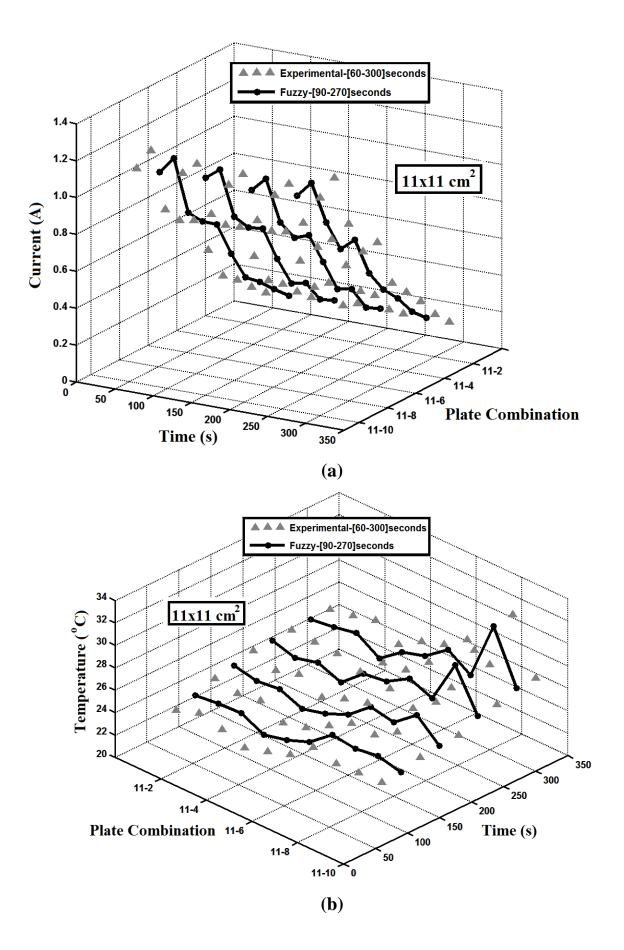


Figure 3. Comparison of experimental data of 10x10 cm² plate dimension with fuzzy predict for the variation of time with plate combination of output values (a) Current, (b) Temperature, (c) Flow Rate

These figures present that;

- The current value predicted by RBMTF for the 11-2 plate combination and t=90 s is less than the current value from the results of the experimental work for the 11-2 plate combination and t=60 s, but higher than the current value from the results of the experimental work for 11-2 plate combination and t=120s (Fig.3a).
- The temperature value predicted by RBMTF for the 11-5 plate combination and t=210 s is higher than the temperature value from the results of the experimental work for the 11-5 plate combination and t=180 s, but less than the temperature value from the results of the experimental work for 11-5 plate combination and t=240s (Fig. 3b).
- The flow rate value predicted by RBMTF for the 11-8 plate combination and t=270 s is higher than the flow rate value from the results of the experimental work for the 11-8 plate combination and t=240 s, but less than the flow rate value from the results of the experimental work for 11-8 plate combination and t=300s (Fig. 3c).



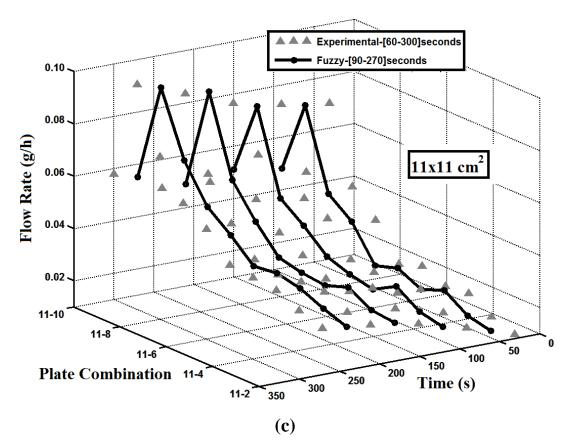


Figure 4. Comparison of experimental data of 11x11 cm² plate dimension with fuzzy predict for the variation of time with plate combination of output values (a) Current, (b) Temperature, (c) Flow Rate

Fig. 4 shows respectively, the comparison of experimental data for 11x11 cm² plate dimensions with fuzzy prediction for the variation of time with plate combination of current, temperature and flow rate values. From a comparison of the experimental results with the results of the fuzzy logic study, one can see that the results are quite compatible.

- The current value predicted by RBMTF for the 11-9 plate combination and t=150 s is less than the current value from the results of the experimental work for the 11-9 plate combination and t=120 s, but higher than the current value from the results of the experimental work for 11-9 plate combination and t=180s (Fig. 4a).
- The temperature value predicted by RBMTF for the 11-6 plate combination and t=210 s is higher than the temperature value from the results of the experimental work for the 11-6 plate combination and t=180 s, but less than the temperature value from the results of the experimental work for 11-6 plate combination and t=240s (Fig. 4b).
- The flow rate value predicted by RBMTF for the 11-3 plate combination and t=270 s is higher than the flow rate value from the results of the experimental work for the 11-3 plate combination and t=240 s, but less than the flow rate value from the results of the experimental work for 11-3 plate combination and t=300s (Fig. 4c).

The comparison between experimental data and fuzzy logic is done using statistical methods. This methods include; root mean square error (RMSE), mean absolute error (MAE) and the coefficient of multiple determination (R²). Measures of average error or model performance then are based on statistical summaries of t_i (target value) and o_i (output value). When Figs. 5-7 and Table 6 are observed, it is found that actual values and the values from fuzzy technique are very close to each other.

RMSE=
$$\sqrt{\frac{1}{N}\sum_{i=1}^{N}(t_{i}-o_{i})^{2}}$$
 (1)

$$MAE = \frac{1}{N} \sum_{i=1}^{N} |t_i - o_i|$$

$$\tag{2}$$

$$R^{2} = 1 - \left(\frac{\sum_{j}(t_{i} - 0_{i})^{2}}{\sum_{j}(o_{i})^{2}}\right)$$
(3)

Fig. 4a and b shows comparison of the actual and RBMTF results for 10x10 cm² and 11x11 cm² dimension plate current value. For 10x10 cm² dimension plate, RMSE, MAE and R² for the current is 0.13, 0.111 and 96.44% respectively. For 11x11 cm² dimension plate, RMSE, MAE and R² for the current is 0.07926, 0.06466 and 98.44% respectively.

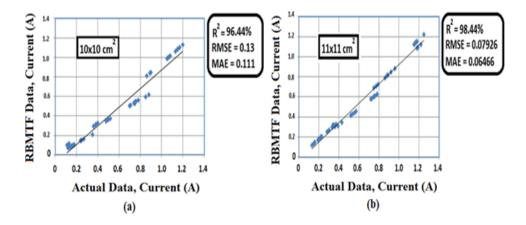


Figure 5. Comparison of the actual and RBMTF results for current with three different statistical method (a) 10x10 cm² plate dimension, (b) 11x11 cm² plate dimension

Fig. 6a and b shows comparison of the actual and RBMTF results for 10x10 cm² and 11x11 cm² dimension plate temperature value. For 10x10 cm² dimension plate, RMSE, MAE and R² for the temperature is 0.74406, 0.71092 and 98.97% respectively. For 11x11 cm² dimension plate, RMSE, MAE and R² for the temperature is 0.5082, 0.40754 and 97.56% respectively.

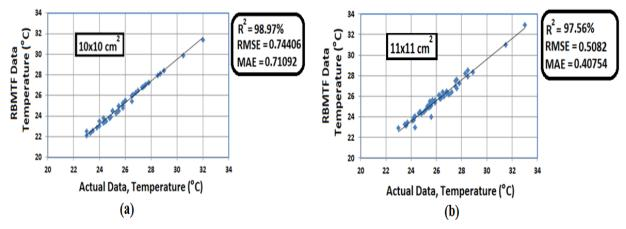


Figure 6. Comparison of the actual and RBMTF results for temperature with three different statistical method (a) 10x10 cm² plate dimension, (b) 11x11 cm² plate dimension

Fig. 7a and b shows comparison of the actual and RBMTF results for 10x10 cm² and 11x11 cm² dimension plate flow rate value. For 10x10 cm² dimension plate, RMSE, MAE and R² for the flow rate is 0.74406, 0.71092 and 98.97% respectively. For 11x11 cm² dimension plate, RMSE, MAE and R² for the flow rate is 0.5082, 0.40754 and 97.56% respectively.

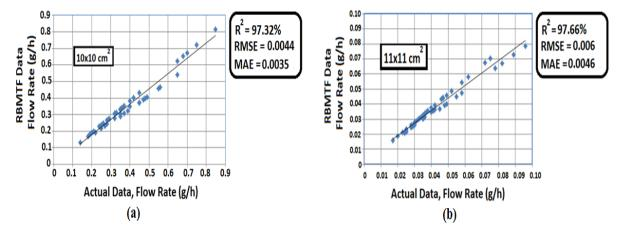


Figure 7. Comparison of the actual and RBMTF results for current with three different statistical method (a) 10x10 cm² plate dimension, (b) 11x11 cm² plate dimension

Parameters	Plate Dimension	RMSE	MAE	R ²
Current (A)	10x10 cm ²	0.13	0.111	96.44%
	11x11 cm ²	0.07926	0.07926	98.44%
Tomorroture (0C)	10x10 cm ²	0.74406	0.71092	98.97%
Temperature (°C)	11x11 cm ²	0.5082	0.40754	97.56%
Elere Data (a/h)	10x10 cm ²	0.0044	0.0035	97.32%
Flow Rate (g/h)	11x11 cm ²	0.006	0.0046	97.66%

Table 6. The statistical error values for current (A), temperature (°C), flow rate (g/h)

CONCLUSIONS

Artificial intelligence (AI= fuzzy logic, genetic algorithm, neural network etc.) systems are widely accepted as a technology offering an alternative way to tackle complex and ill-defined problems. They can learn from examples, are fault tolerant in the sense that they are able to handle noisy and incomplete data, they are able to deal with nonlinear problems, and, once trained, they can perform prediction and generalization at high speed. They have been used in diverse applications in control, robotics, pattern recognition, forecasting, medicine, power systems, manufacturing, optimization, signal processing, and social=psychological sciences. They are particularly useful in system modeling, such as in implementing complex mappings and system identification. AI systems comprise areas such as expert systems, artificial neural networks, genetic algorithms, fuzzy logic, and various hybrid systems, which combine two or more techniques (Kalogirou, 2003; Dincer et al., 2008). The aim of this article has been to show the possibility of the use of fuzzy logic for the calculation of performance HHO dry cell with different plate

combination. Namely, in this study, the method proposed is an alternative to the methods available for HHO dry cell experimental studies.

In the experimental study, tap water was used and the system was set to 5 minutes. For each combination, new cells were prepared. Current, temperature and flow rate values are determined for every 300 values which are obtained on every plate from 60 th second to 600 th second by 60 second intermittently for 10x10 cm² and 11x11 cm² plate. HHO dry cell performances in terms of current, temperature and flow rate for 90th-270th seconds by 60 second intermittently can be predicted by using RBMTF model without attempting any experiments. The temperature value predicted by RBMTF for the 11-6 plate combination and t=210s is 26.6 °C. This fuzzy predict value higher than the temperature value from the results of the experimental work for the 11-6 plate combination and t=240s is 26.8 °C. The comparison between experimental data and fuzzy logic is done using statistical methods. This methods include; root mean square error (RMSE), mean absolute error (MAE) and the coefficient of multiple determination (R²). Their results show very acceptable relations between the results of the developed fuzzy model and the experimental results for HHO dry cell performance.

REFERENCES

- Ata, S., 2015, PEM Yakıt Hücresinin Membran Performansının Deneysel Olarak İncelenmesi ve Enerji Ayrışımı Olayının Bulanık Mantık Yöntemi ile Modellenmesi, Yüksek Lisans Tezi, Selçuk Üniversitesi Fen Bilimleri Enstitüsü, Konya.
- Ata, S., Dincer, K., "Rule-based Mamdani-type Fuzzy Modeling of Performance Proton Exchange Membrane Fuel Cell With Carbon Nanotube", 15th International Multidisciplinary Scientific GeoConference SGEM 2015, Albena, Bulgaria, pp. 487-494, 18-24 June 2015.
- Ata, S., Dincer, K., "Anot Tarafı Karbon Nanotüp İle Kaplanmış PEM Yakıt Hücresi Performansının Bulanık Mantık Yöntemiyle Modellenmesi", Ulusal Hidrojen Teknolojileri Kongresi UHTEK-2015, İstanbul, Türkiye, 20-23 Aralık 2015.
- Ata, S., Dincer, K., "Improving the Performance of Proton Exchange Membrane Fuel Cell Using Fuzzy Logic", 18th International Conference on Energy and Sustainable Development, Paris, France, pp. 16-17, 16-17 May 2016.
- Bölgen, M., 2010, Fuzzy Logic and Data Mining Techniques in Evaluating of Credit Risks of Companies, Master Thesis, Graduate School of Natural and Applied Sciences of Dokuz Eylül University, İzmir.
- Chakrapani, K., Neelamegam, P., 2011, "Optimization of Fuel Consumption Using HHO in HDL Technique Verified in FPGA", Journal of Theoretical and Applied Information Technology, Vol. 31, pp. 140-146.
- Dincer, K., Ongun, R., Dede, O., 2013, "HHO Hücresinin Performansının Deneysel Olarak Incelenmesi", Selçuk Üniversitesi Journal of Technical-Online, Vol. 12 (3), ISSN 1302/6178.
- Dincer, K., Tasdemir, S., Baskaya, S., Ucgul, I., Uysal, B. Z., 2008, "Fuzzy Modeling of Performance of Counterflow Ranque-Hilsch Vortex Tubes with Different Geometric Constructions", Numerical Heat Transfer, Part B: Fundamentals, Vol. 54 (6), pp. 499-517.
- Esteves, R.M., 2009, Data Fusion Algorithms for Assessing Sensors Accuracy in an Oil Production Well -A Bayesian approach, MSc Thesis, University of Stavanger Faculty of Science and Technology.
- Işıktaş, A., Dincer, K., Ata, S., "Comparison Between the Effects of Different Types of Membership Functions on Fuzzy Logic for Hydroxy Dry Cell Performance", 16th International Multidisciplinary Scientific GeoConference SGEM 2016, Albena, Bulgaria, 28th June - 7th July 2016.
- Kalogirou, S.A., 2003, "Artificial Intelligence for the Modeling and Control of Combustion Processes: A Review", Progress in Energy and Combustion Science, Vol. 29, pp. 515–566.

- Keshwani, D.R., Jones, D. D., Meyer, G.E.R, Brand, M., 2008, "Rule-based Mamdani-type Fuzzy Modeling of Skin Permeability", Applied Soft Computing, Vol. 8, pp. 285-294.
- Kim, Y., Kim, S., 1999, "An Electrical Modelling and Fuzzy Logic Control of a Fuel Cell Generation System", IEEE Transactions on Energy Conversion, Vol. 14, pp. 239-244.
- Leelakrishnan, E., Lokesh, N., Suriyan, H., 2013, "Performance and Emission Characteristics of Brown's Gas Enriched Air in Spark Ignition Engine", International Journal of Innovative Research in Science, Engineering and Technology, Vol. 2, pp. 393-404.
- Madyira, D., Harding, W., "Effect of HHO on Four Stroke Petrol Engine Performance", 9th South African Conference on Computational and Applied Mechanics, 14-16 Jan 2014.
- Özek, A., Sinecen, M., 2004, "Klima Sistem Kontrolünün Bulanık Mantık ile Modellemesi", Pamukkale Üniversitesi Mühendislik Bilimleri Dergisi, Vol. 10, pp. 353-358.
- Sakthivel, S., 2014, "An Experimental Assessment of Performance and Exhaust Emission Characteristics by Addition of Hydroxy (HHO) Gas in Twin Cylinder C.I. Engine", International Journal of Innovative Research in Science, Engineering and Technology, Vol. 3(2), pp. 60-65.
- Shakhawat, C., Tahir, H., Neil, B., 2006, "Fuzzy Rule-Based Modelling for Human Health Risk from Naturally Occurring Radioactive Materials in Produced Water", Journal of Environmental Radioactivity, Vol. 89, pp. 1-17.
- Tiryaki, A.E., Kazan, R., 2007, "Bulaşık Makinesinin Bulanık Mantık ile Modellenmesi", Mühendis ve Makine, Vol. 48, pp. 3-8.
- Tong, S.W., Qian, D.W., Fang, J.J., Li, H.X., 2013, "Integrated Modelling and Variable Universe Fuzzy Control of a Hydrogen-Air Fuel Cell System", International Journal of Electrochemical Science, Vol. 8(3), pp. 3636-3652.
- Yıldız, Ş., Kişoğlu, S., 2011, "Bulanık Mantık Yaklaşımı ile Hazır Giyimde Beden Numarası Belirleme", E-Journal of New World Sciences Academy, Vol. 6, pp. 12-22.